

Rane Engine Valve Ltd.

Registered Office:

" Maithri "

132, Cathedral Road, Chennai 600 086.

India.

CIN: L74999TN1972PLC006127

//Online Submission//

Tel: 044 - 2811 2472

URL: www.ranegroup.com

REVL/SE/011/2024-25

May 07, 2024

BSE Limited (BSE)	National Stock Exchange of India Ltd (NSE)
Listing Centre	NEAPS
Scrip Code: 532988	Symbol: RANEENGINE

Dear Sir / Madam,

Sub: Outcome of Board Meeting held on May 07, 2024 - under Regulation 30 of SEBI

LODR

Ref: Our letter nos. REVL/SE/071/2023-24 dated March 29, 2024 and REVL/SE/007/2024-25 dated April 29, 2024

This is to inform that the Board of Directors at their meeting held today have inter alia, approved:

(i) the audited financial results of the Company for the quarter and year ended March 31, 2024 as recommended by the audit committee at their respective meeting(s) held today (May 07, 2024). The audited financial results of the Company for the quarter and year ended March 31, 2024 is enclosed along with the Independent Auditor's Report on results issued by M/s. Varma & Varma, Chartered Accountants, Statutory Auditors. Further, declaration in respect of unmodified opinion on the audited financial results for the year ended March 31, 2024 is enclosed (Regulation 33).

The financial results will be uploaded on the website of the company at www.ranegroup.com (Regulation 46). The extract of the audited financial results will be published in newspapers, i.e., 'Business Standard' and 'Hindu Tamizh Thisai' in the format prescribed (Regulation 47);

- (ii) convening of the 52nd Annual General Meeting of the members of the Company to be held on **July 23**, **2024** (**Tuesday**) at **14:00** hrs through Video Conferencing/Other Audio Visual Means (OAVM); and
- (iii) the cut-off date for the purposes of determining eligible shareholders for e-voting shall be July 16, 2024 (Tuesday).
- (iv) recommended a dividend of Rs. 5' /- per equity share on 72,34,455 equity shares of Rs.10/- each fully paid up, for the financial year 2023-24, subject to approval of members at the ensuing 52nd AGM of the Company. The dividend, if declared by the shareholders will be paid/dispatched on **August 01, 2024 (Thursday)** to the eligible shareholders.



S.A.D.

The meeting of the Board of Directors commenced at 11:26 hrs and concluded at 11:42 hrs. (IST).

We request you to take the above on record and note the compliance under above referred regulations of SEBI (Listing Obligations and Disclosure Requirements) Regulations, 2015 (SEBI LODR).

Thanking you.

Yours faithfully

For Rane Engine Valve Limited


S Anand Secretary

Encl: a/a



- 1. Audited financial results for the quarter & year ended March 31, 2024
- 2. Independent Auditor's Report for the quarter & year ended March 31, 2024
- 3. Declaration under Reg 33(3)(d) of SEBI LODR
- 4. Earnings release for the year ended March 31, 2024









Rs. in Crores

	Quarter ended			Year ended	
Particulars	31.03.2024	31.12.2023	31.03.2023	31.03.2024	31.03.2023
	Audited	Unaudited	Audited	Audited	Audited
1. Income					
(a) Revenue from Operations	149.82	136.42	135.71	566.75	497.57
(b) Other Income	1.37	0.49	0.81	3.59	2.06
Total Income	151.19	136.91	136.52	570.34	499.63
2. Expenses					
(a) Cost of materials consumed	59.19	56.81	56.45	233.23	209.94
(b) Purchase of stock-in-trade	2.59	2.52	1.95	10.44	8.80
(c) Changes in inventories of Finished Goods, Work-in-Progress and Stock-in-Trade	4.40	(0.57)	1.25	2.47	(2.64)
(d) Employee benefits expenses	32.95	32.49	30.64	139.02	124.50
(e) Finance Costs	2.46	2.47	2.84	10.19	10.11
(f) Depreciation and amortisation expense	5.00	4.69	5.07	19.02	19.28
(g) Other Expenses	34.37	33.38	29.63	134.87	122.81
Total Expenses	140.96	131.79	127.83	549.24	492.80
3. Profit / (Loss) before Exceptional items (1-2)	10.23	5.12	8.69	21.10	6.83
4. Exceptional Items (net) (Refer Note 6)	(4.20)	-	(1.99)	(5.42)	(6.67)
5. Profit / (Loss) before tax (3±4)	6.03	5.12	6.70	15.68	0.16
6. Tax expense					
(a) Current tax (b) Deferred tax	1.88 (0.59)	0.87 0.75	0.33 1.51	3.66 0.56	0.33
Total Tax Expenses	1.29	1.62	1.84	4.22	0.22
7. Profit / (Loss) for the period (5-6)	4.74	3.50	4.86	11.46	(0.06)
8. Other Comprehensive Income (Net of Tax Expenses)	0.29	(0.23)	(0.10)	0.75	0.26
9. Total Comprehensive Income for the period (7+8) (Comprising profit / (loss) and other comprehensive income for the period)	5.03	3.27	4.76	12.21	0.20
10. Details of equity share capital Paid-up equity share capital (Face Value of Rs.10/- per share)	7.23	7.23	7.06	7.23	7.06
Total equity share capital	7.23	7.23	7.06	7.23	7.06
11. Other Equity excluding revaluation reserve				113.58	97.80
12. Earnings per share (of Rs.10/- each) (not annualised) (in Rs.)					
(a) Basic	6.56	4.84	7.11	15.93	(0.09)
(b) Diluted	6.56	4.84	7.11	15.93	(0.09)







What

CIN: L74999TN1972PLC006127



Regd Office: "Maithri", 132 Cathedral Road, Chennai 600 086

visit us at https://www.ranegroup.com

Statement of Audited Financial Results for the Quarter and Year ended March 31, 2024

Rs. in Crores

Notes:

1. Balance Sheet

Particulars	As at 31.03.2024	As at 31.03.2023	
	Audited	Audited	
ASSETS			
Non-Current Assets			
(a) Property, Plant and Equipment	86.43	84.58	
(b) Right-of-use assets	0.40	0.78	
(c) Capital Work-In-Progress	10.92	5.01	
(d) Intangible Assets	0.40	0.33	
(e) Financial Assets			
(i) Investments	2.87	2.15	
(ii) Other Financial Assets	5.19	5.16	
(f) Deferred tax assets (net)	31.25	32.22	
(g) Tax Assets	2.21	5.62	
(h) Other Non-Current Assets	1.17	0.88	
Total Non-Current Assets	140.84	136.73	
Current Assets			
(a) Inventories	87.30	91.61	
(b) Financial Assets			
(i) Trade Receivables	113.76	107.91	
(ii) Cash and cash equivalents	2.45	7.96	
(iii) Bank balances other than (ii) above	0.03	0.03	
(iv) Other Financial Assets	3.50	2.83	
(c) Other Current Assets	5.95	5.06	
Total Current Assets	212.99	215.40	
TOTAL ASSETS	353.83	352.13	
EQUITY AND LIABILITIES	1		
EQUITY	1		
(a) Equity Share Capital	7.23	7.06	
(b) Other Equity	113.58	97.80	
TOTAL EQUITY	120.81	104.86	
LIABILITIES		10 1100	
Non-Current Liabilities			
(a) Financial Liabilities			
(i) Borrowings	42.78	44.30	
(ii) Lease Liabilities	0.28	0.07	
(iii) Other Financial Liabilities	0.98	0.92	
(b) Provisions	12.01	15.07	
(c) Other Non-Current liabilities	0.13	0.28	
Total Non-Current Liabilities			
Current Liabilities	56.18	60.64	
(a) Financial Liabilities	***		
	70.00	00.40	
(i) Borrowings	78.98	92.13	
(ii) Lease Liabilities	0.14	0.81	
(iii) Trade Payables	0.57	-	
- Micro & Small Enterprises	6.57	5.58	
- Others	72.00	72.69	
(iv) Other Financial Libilities	12.23	9.31	
(b) Other Current Liabilities	3.38	4.89	
(c) Provisions	3.54	1.22	
Total Current Liabilities	176.84	186.63	
TOTAL LIABILITIES	233.02	247.27	
TOTAL EQUITY AND LIABILITIES	353.83	352.13	

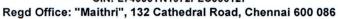




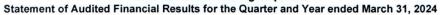


www.

CIN: L74999TN1972PLC006127







2. Cash Flow Statement

Rs. In Crores

			Rs. In Crores
_		Year ended	Year ended
Particulars		31.03.2024	31.03.2023
		Audited	Audited
Α.	Cash flow from operating activities		
	Net profit/(loss) before tax	15.68	0.16
	Adjustments for:		00
	Depreciation & Amortisation Expense	19.02	19.28
	Unrealised Foreign exchange loss / (gain) - net	(0.19)	(0.11)
	Finance Costs	10.19	10.11
	Interest Income	(0.85)	(0.68)
	(Gain) / Loss on disposal of Property, Plant & Equipment - Net	(0.00)	(0.05)
	Assets Written off / Loss on Retirement of Assets	0.00	0.00
	Provision for bad debts and bad debts written off / (written back)	1.11	1.43
	Provision no longer required and balances written back	(0.31)	(0.63)
	Advances Written Off / Provision for Doubtful Advances	(0.01)	0.05
	Operating profit before working capital changes	44.65	29.56
	Adjustments for (Increase) / Decrease in :	44.00	23.50
	Trade receivables	(6.86)	(29.70)
	Non-Current and Current financial assets	(0.55)	(1.03)
	Inventories	4.30	(3.42)
	Other Non-current and Current assets	(0.89)	(0.54)
	Trade payables	0.29	24.67
	Non-Current and Current financial liabilities	2.26	(2.68)
	Other Non-Current and Current liabilities	(1.66)	2.66
	Non-Current and Current provisions	0.41	0.12
	Cash generated from operating activities	41.95	19.64
	Income taxes paid - net of refund	(0.24)	0.97
	Net cash (used in)/generated from operating activities (A)	41.71	20.61
В.		71	20.01
	Purchase of Property, Plant and Equipment	(25.40)	(20.18)
	Proceeds from sale of Property, Plant and Equipment	0.00	0.06
	Purchase of Non-Current investments - Others	(0.72)	-
	Interest received	0.81	0.82
	Net cash (used in)/generated by investing activities (B)	(25.31)	(19.30)
C.	Cash flow from financing activities:	((10.00)
	Proceeds from Non-Current borrowings	17.97	29.04
	Repayment of Non-Current borrowings	(20.95)	(14.64)
	Money received against share warrants	3.75	7.50
	Proceeds from / (Repayment) of Current borrowings	(11.69)	(5.59)
	Principal portion of Lease payments	(0.86)	(0.74)
	Interest portion of Lease payments	(0.07)	(0.11)
	Finance Costs paid	(10.06)	(9.69)
	Dividend and Dividend tax paid	(0.00)	(0.03)
	Net cash (used in)/generated by financing activities (C)	(21.91)	5.74
	Net Increase/(Decrease) in cash equivalents (A)+(B)+(C)	(5.51)	7.05
	Cash and cash equivalents at the beginning of the period	7.96	0.91
	Effects of exchange rate changes on the balance of cash and cash	7.00	0.01
	equivalents held in foreign currencies	-	-
	Cash and cash equivalents at the end of the period	2.45	7.96

Note

(a) The above cash flow statement has been prepared under the "Indirect Method" as set out in the Indian Accounting Standard (IND AS-7) Cash flow Statement.

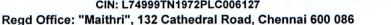






MM

CIN: L74999TN1972PLC006127



visit us at https://www.ranegroup.com

Statement of Audited Financial Results for the Quarter and Year ended March 31, 2024



Notes:

- The above financial results have been reviewed by the Audit Committee and approved by the Board of Directors at their respective meetings held on May 07, 2024.
- The Company operates only in one segment, namely, manufacture and marketing of components for the transportation industry.
- The figures for the guarter ended March 31, 2024 and March 31, 2023 are the balancing figures between the audited figures in respect of the full financial year and published unaudited year to date figures upto the third quarter of the respective financial year
- Exceptional items (net) represents the following:
 - i. Voluntary Retirement Expenditure of Rs.0.09 Crores for the year ended March 31, 2024; Rs.0.48 Crores for the year ended March 31, 2023.
 - ii. Customer Quality Claims of Rs.1.13 Crores for the quarter ended June 30, 2023 and year ended March 31, 2024; Rs.6.19 Crores for the year ended March 31, 2023 (Rs.1.99 Crores for the quarter ended March 31, 2023), in respect of certain valves supplied to an overseas customer. The company has initiated insurance claim in respect of the same, which is under process and would be recognised once there is virtual certainty of realization. Further, the Company has also made an estimated provision of Rs.3.00 Crores for the quarter and year ended March 31, 2024 to meet likely costs towards possible claim for valves supplied to another overseas customer and iii. Merger related expenses of Rs.1.20 Crores for the quarter and year ended March 31, 2024.
- Of the 5.15.463 warrants allotted on preferential basis to Rane Holdings Limited in March 2022, 3.43.642 warrants were converted into equivalent equity shares of Rs.10 each fully paid up during the quarter ended March 31, 2023. The balance 1,71,821 warrants were also converted into equivalent equity shares of Rs.10 each fully paid up during the guarter ended June 30, 2023. The Company has raised an aggregate Rs.15 crores pursuant to aforesaid preferential issue (Rs. 3.75 crores on warrant subscription in March 2022, Rs. 11.25 crores and Rs.3.75 crores as warrant exercise price in March 2023 and June 2023 respectively). Consequently, the issued and paid up capital of the Company stands increased to Rs. 7.06 crores and Rs.7.23 crores as on March 31, 2023 and June 2023 respectively.
- The Board of Directors of the Company in their meeting held on February 09, 2024, based on recommendations of the Audit committee considered and approved the proposed scheme of amalgamation (*scheme") of the Company and Rane Brake Lining Limited with and into Rane (Madras) Limited and their respective shareholders, with effect from April 01, 2024 (the appointed date") under sections 230 to 232 of the Companies Act, 2013, and other applicable sections and provisions of the Companies Act, 2013 read together with the rules made thereunder. The aforesaid scheme is subject to the approval of shareholders and creditors of the respective companies, Stock Exchanges, National Company Law Tribunal and such other approvals as may be required.
- The Board of Directors, taking into consideration, the operational performance and financial position of the Company have recommended a dividend of Rs.5/- per equity share for the year ended March 31, 2024.
- 10 The previous period figures have been re-grouped wherever necessary to conform to current period's presentation.
- 11 The financial results for the quarter and full year ended March 31, 2024 are being published in the newspaper as per the format prescribed under Regulation 33 of SEBI (Listing Obligations and Disclosure requirements) Regulations, 2015. The financial results are also available on the Stock Exchange websites: www.bseindia.com and www.nseindia.com and on the company's websitewww.ranegroup.com.

For Rane Engine Valve Limited

Harish Lakshman

Chairman

Chennai

Dated: May 07, 2024



"MAITHR! 132 CATHEDRAL ROAD

Varma & Varma

Chartered Accountants

Independent Auditor's Report on the Quarterly and Year to Date Standalone Financial Results of the Company Pursuant to the Regulation 33 of the SEBI (Listing Obligations and Disclosure Requirements) Regulations, 2015.

To The Board of Directors of Rane Engine Valve Limited

Report on the audit of the Standalone Financial Results

Opinion

We have audited the accompanying Statement of Standalone Financial results of Rane Engine Valve Limited ("the Company") for the quarter and year ended 31st March 2024 ("the Statement"), attached herewith, being submitted by the Company pursuant to the requirements of Regulation 33 of the SEBI (Listing Obligations and Disclosure Requirement) Regulations, 2015 as amended (the 'Listing Regulations').

In our opinion and to the best of our information and according to the explanations given to us, the Statement:

- 1. is presented in accordance with the requirements of Regulation 33 of the Listing Regulations in this regard; and
- gives a true and fair view, in conformity with the recognition and measurement principles laid down in the applicable Indian Accounting Standards and other accounting principles generally accepted in India, of the net profit and loss, other comprehensive income and other financial information of the Company for the quarter and year ended 31st March 2024.

Basis for Opinion:

We conducted our audit in accordance with the Standards on Auditing ("SAs") specified under section 143(10) of the Companies Act, 2013, as amended ('the Act'). Our responsibilities under those Standards are further described in the "Auditors' Responsibilities for the Audit of the Standalone Financial Results" section of our report. We are independent of the Company in accordance with the Code of Ethics issued by the Institute of Chartered Accountants of India together with the ethical requirements that are relevant to our audit of the Statement under the provisions of the Act and the Rules thereunder, and we have fulfilled our other ethical responsibilities in accordance with these requirements and the Code of Ethics. We believe that the audit evidence we have obtained is sufficient and appropriate to provide a basis for our audit opinion.

Page 1 of 4



Management's Responsibility for the Standalone Financial Results

The Statement has been prepared on the basis of the annual audited financial statements. The Board of Directors of the Company are responsible for the preparation and presentation of the Statement that gives a true and fair view of the net profit/loss and other comprehensive income and other financial information in accordance with the recognition and measurement principles laid down under applicable accounting standards prescribed under Section 133 of the Act read with relevant rules issued thereunder and other accounting principles generally accepted in India and in compliance with Regulation 33 of the Listing Regulations. This responsibility also includes maintenance of adequate accounting records in accordance with the provisions of the Act for safeguarding of the assets of the Company and for preventing and detecting frauds and other irregularities; selection and application of appropriate accounting policies; making judgements and estimates that are reasonable and prudent; and the design, implementation and maintenance of adequate internal financial controls, that were operating effectively for ensuring the accuracy and completeness of the accounting records, relevant to the preparation and presentation of the Statement that give a true and fair view and are free from material misstatement, whether due to fraud or error.

In preparing the Statement, the Board of Directors are responsible for assessing the Company's ability to continue as a going concern, disclosing, as applicable, matters related to going concern and using the going concern basis of accounting unless the Board of Directors either intends to liquidate the Company or to cease operations, or has no realistic alternative but to do so.

The Board of Directors are also responsible for overseeing the Company's financial reporting process.

Auditor's Responsibilities for the Audit of the Standalone Financial Results

Our objectives are to obtain reasonable assurance about whether the Statement as a whole is free from material misstatement, whether due to fraud or error, and to issue an auditor's report that includes our opinion. Reasonable assurance is a high level of assurance but is not a guarantee that an audit conducted in accordance with SAs will always detect a material misstatement when it exists. Misstatements can arise from fraud or error and are considered material if, individually or in the aggregate, they could reasonably be expected to influence the economic decisions of users taken on the basis of the Statement.



Varma & Varma

Chartered Accountants

As part of an audit in accordance with SAs, we exercise professional judgment an maintain professional skepticism throughout the audit. We also:

- Identify and assess the risks of material misstatement of the Statement, whe her due to fraud or error, design and perform audit procedures responsive to those risks, and obtain audit evidence that is sufficient and appropriate to provide a basis for our opinion. The risk of not detecting a material misstatement resulting from fraud is higher than for one resulting from error, as fraud may involve collusion, forgery, intentional omissions, misrepresentations, or the override of internal control.
- Obtain an understanding of internal financial controls relevant to the audit in order to design audit procedures that are appropriate in the circumstances. Under Section 143(3)(i) of the Act, we are also responsible for expressing our opinion through a separate report on the complete set of standalone financial statements on whether the company has adequate internal financial controls with reference to standalone financial statements in place and the operating effectiveness of such controls.
- Evaluate the appropriateness of accounting policies used and the reason bleness of accounting estimates and related disclosures made by the Board of Director.
- Conclude on the appropriateness of the Board of Director's use of the going concern basis of accounting and, based on the audit evidence obtained, whether a material uncertainty exists related to events or conditions that may cast significant doubt on the ability of the Company to continue as a going concern. If we conclude that a material uncertainty exists, we are required to draw attention in our auditor's report to the related disclosures in the financial results or, if such disclosures are inadequate, to modify our opinion. Our conclusions are based on the audit evidence obtained up to the date of our auditor's report. However, future events or conditions may cause the Company to cease to continue as a going concern.
- Evaluate the overall presentation, structure, and content of the Statement, including the disclosures, and whether the Statement represent the underlying transactions and events in a manner that achieves fair presentation.

We communicate with those charged with governance regarding, among other matters, the planned scope and timing of the audit and significant audit findings, including any significant deficiencies in internal control that we identify during our audit.

We also provide those charged with governance with a statement that we have complied with relevant ethical requirements regarding independence, and to communicate with them all relationships and other matters that may reasonably be thought to bear on our independence, and where applicable, related safeguards.



Varma & Varma

Chartered Accountants

Other Matter

Place: Chennai

Date: 07th May, 2024

Attention is invited to Note No.5 to the Statement. As stated therein, the Statement includes the results for the Quarter ended 31st March 2024 and the corresponding quarter ended 31st March 2023 being the balancing figures between the annual audited figures in respect of the full financial year and the published unaudited year to date figures upto the third quarter of the respective financial years, which were subject to limited review by us.

Our opinion is not modified in respect of the above matter.

For Varma & Varma Chartered Accountants FRN. 004532S

Georgy Mathew Partner

M.No.209645

UDIN: 24209645BK+TY3546



Head Office: ESPEE IT Park, 2nd Floor, Plot No.5 (NP), Thiru. Vi. Ka. Indl. Estate, Jawaharlal Nehru Road, Ekkatuthangal, Guindy, Chennai - 600 032, India.

Tel: +91 44 42971800

CIN: L74999TN1972PLC006127

www.ranegroup.com

May 07, 2024

BSE Limited	National Stock Exchange of India Limited
Listing Centre	NEAPS
Scrip Code : 532988	Scrip Code : RANEENGINE

Dear Sir / Madam,

Sub: Declaration under Regulation 33 SEBI LODR

We hereby declare and confirm that, in terms of SEBI Circular CIR/CFD/CMD/56/2016 dated May 27, 2016, the Statutory Auditors of the company, M/s. Varma & Varma, Chartered Accountants, have issued an unmodified audit report on Financial Results of the company for the financial year ended March 31, 2024.

Kindly take this declaration on record.

Thanking you.

Yours faithfully,

For Rane Engine Valve Limited

V K Vijayaraghavan

Senior Vice President Finance & CFO

CATHEDRAL

VNA1-600

Registered Office: "Maithri" 132, Cathedral Road, Chennai - 600 086. India. Tel: 91 44 28112472



RANE ENGINE VALVE LIMITED



Q4 FY24 Earnings Release

Chennai, India, May 07, 2024 – Rane Engine Valve Limited (NSE: RANEENGINE; BSE Code:532988), a leading manufacturer of Engine Valves, Guides and Tappets today announced financial performance for the fourth quarter (Q4FY24) and full year (FY24) ended March 31, 2024.

Q4 FY24 Performance

- Total Revenue was ₹151.2 Crore for Q4 FY24 compared to ₹136.5 Crore in the Q4 FY23, an increase of 10.7%
- EBITDA stood at ₹17.7 Crore for Q4 FY24 compared to ₹16.6 Crore during Q4 FY23, an increase of 6.5%
- EBITDA Margin at 11.7% for Q4 FY24 against 12.2% in Q4 FY23
- PAT stood at ₹4.7 Crore for Q4 FY24 compared to ₹4.9 Crore in Q4 FY23

FY24 Performance

- Total Revenue was ₹570.3 Crore for FY24 compared to ₹499.6 Crore in the FY23, an increase of 14.2%
- EBITDA stood at ₹50.3 Crore for FY24 compared to ₹36.2 Crore during FY23, an increase of 38.9%
- EBITDA Margin at 8.8% for FY24 against 7.2% in FY23
- PAT stood at ₹11.5 Crore for FY24 compared to Loss of ₹0.1 Crore in FY23

Corporate Action

 A dividend of ₹5/- per equity share has been recommended by the Board of Directors on the paid up capital of 72,34,455 of ₹10/- each

Operating Highlights for Q4 FY24

- Sales to India OE customers grew by 14% supported by strong off-take from Passenger Vehicle and Two Wheeler customers.
- Export Sales remained flat with 1% growth.
- Sales to Indian Aftermarket customers grew by 28%
- EBITDA margin declined by 46 bps due to adverse product mix.

BUSINESS HIGHLIGHTS

Financial Performance

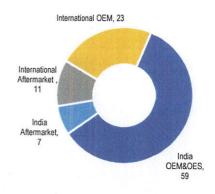
Particulars	Q4FY24	Q4FY23	YOY%
Total Revenue	151.2	136.5	10.7%
EBITDA	17.7	16.6	6.5%
Margin (%)	11.7%	12.2%	-46 bps
PAT	4.7	4.9	-2.5%

Particulars	FY24	FY23	YOY%
Total Revenue	570.3	499.6	14.2%
EBITDA	50.3	36.2	38.9%
Margin (%)	8.8%	7.2%	157 bps
PAT	11.5	-0.1	

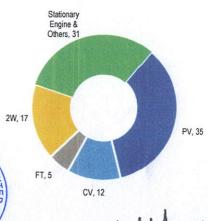
(In ₹ Crore, unless otherwise mentioned)

BUSINESS SPLIT (Q4 FY24)

BY MARKET (%)



BY VEHICLE SEGMENT (%)



www



INE VALL

132 THEDRAL ROAD

VAI-600

Particulars	Q4FY24	Q3FY24	QoQ%	Q4FY23	YoY%	FY24	FY23	YoY%
Income from Operations	149.8	136.4	10%	135.7	10%	566.7	497.6	14%
Other Income	1.4	0.5	177%	0.8	69%	3.6	2.1	74%
Total Revenue	151.2	136.9	10%	136.5	11%	570.3	499.6	14%
Expenses								
-Cost of Material Consumed	59.2	56.8	4%	56.4	5%	233.2	209.9	11%
-Purchase of stock-in-trade	2.6	2.5	2%	2.0	32%	10.4	8.8	19%
-Changes in inventories	4.4	-0.6		1.3		2.5	-2.6	
-Employee Benefit Expense	33.0	32.5	1%	30.6	8%	139.0	124.5	12%
-Finance Cost	2.5	2.5	-1%	2.8	-14%	10.2	10.1	1%
-Depreciation & Amortization	5.0	4.7	7%	5.1	-1%	19.0	19.3	-1%
-Other Expenditure	34.4	33.4	3%	29.6	16%	134.9	122.8	10%
Total Expenses	141.0	131.8	7%	127.8	10%	549.2	492.8	11%
PBT before Exceptional Items	10.2	5.1	100%	8.7	18%	21.1	6.8	209%
Exceptional Item	-4.2	-		-2.0		-5.4	-6.7	
PBT	6.0	5.1	18%	6.7	-10%	15.7	0.2	
Tax Expense	1.3	1.6	-21%	1.8	-30%	4.2	0.2	
PAT	4.7	3.5	35%	4.9		11.5	-0.1	

KEY BALANCE SHEET ITEMS

Particulars	As at 31.03.2024	As at 31.03.2023
Non-current assets	140.84	136.73
-Property, Plant and Equipment	86.43	84.58
-Financial Assets	8.06	7.31
Current assets	213.00	215.40
- Inventories	87.30	91.61
-Trade receivables	113.76	107.91
-Cash and cash equivalents	2.45	7.96
Total Assets	353.83	352.13
Shareholders Fund	120.81	104.86
Non-current liabilities	56.18	60.64
-Long-term borrowings	42.78	44.30
Current liabilities	176.84	186.63
-Short-term borrowings	78.98	92.13
-Trade payables	78.57	78.27
Total Liabilities	233.02	247.27
Total Equity and Liabilities	353.83	352.13



(In ₹ Crore, unless otherwise mentioned. The sum of the sub-segment amounts may not equal the total amounts due to rounding off)

ABOUT RANE ENGINE VALVE LIMITED

Rane Group of Companies, a leading auto component group based out of Chennai. REVL manufactures engine valves, valve guides and tappets for various IC engine applications. REVL is market leader in Indian OEM and replacement markets. REVL caters to all segments of automobile industries such as PV, CV, Tractors, 2W, 3W, stationary engines, railways and marine engines.

ABOUT RANE GROUP

Established in 1959, Rane Engine Valve Limited (REVL) is part of the Headquartered in Chennai, India, Rane Group is engaged primarily in manufacturing auto components for well over five decades. Rane Group is a preferred supplier to major OEMs in India and abroad. Through its group companies, it provides Steering and Suspension systems, Friction materials, Valve train components, Occupant safety systems and Light Metal casting components. Its products serve a variety of industry segments including Passenger Vehicles, Commercial Vehicles, Farm Tractors, Two-wheelers, Three-wheelers, Railways and Stationery Engines.

IF YOU HAVE ANY QUESTIONS OR REQUIRE FURTHER INFORMATION, PLEASE FEEL FREE TO CONTACT: INVESTORSERVICES@RANEGROUP.COM OR DIWAKAR.PINGLE@IN.EY.COM

Certain statements in this document that are not historical facts are forward looking statements. Such forward-looking statements are subject to certain risks and uncertainties like government actions, local, political or economic developments, technological risks, and many other factors that could cause actual results to differ materially from those contemplated by the relevant forward-looking statements. The Company will not be in any way responsible for any action taken based on such statements and undertakes no obligation to publicly update these forward-looking statements to reflect subsequent events or circumstances.

